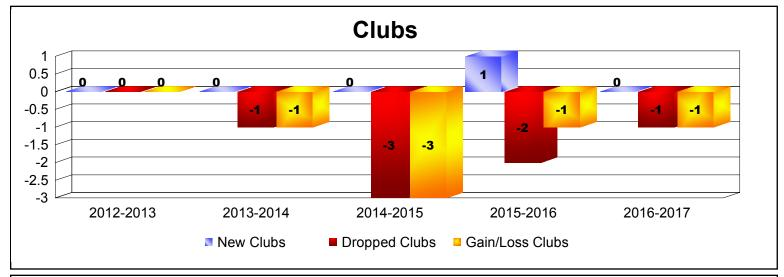
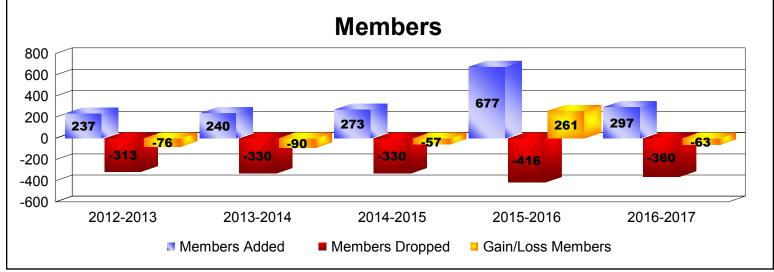
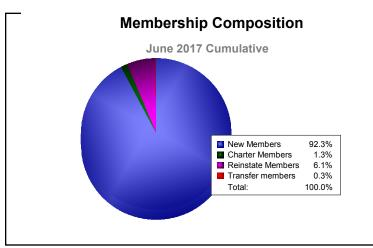
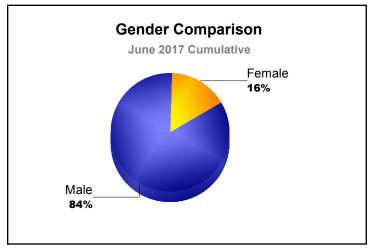
District 336 C
As of June 2017 Cumulative

Year	New Clubs	Dropped Clubs	Gain/ Loss Clubs	New Members	Charter Members	Reinstate Members	Transfer Members	Total Member Added	Total Members Dropped	Gain/ Loss Members
2012-2013	0	0	0	230	0	2	5	237	-313	-76
2013-2014	0	-1	-1	237	0	2	1	240	-330	-90
2014-2015	0	-3	-3	232	0	2	39	273	-330	-57
2015-2016	1	-2	-1	624	22	3	28	677	-416	261
2016-2017	0	-1	-1	274	4	18	1	297	-360	-63
Average	0	-1	-1	319	5	5	15	345	-350	-5









MBR0065 Page 1 of 1 7/21/2017 12:50:37PM